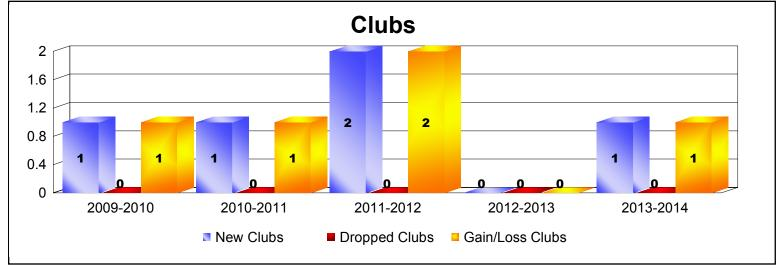
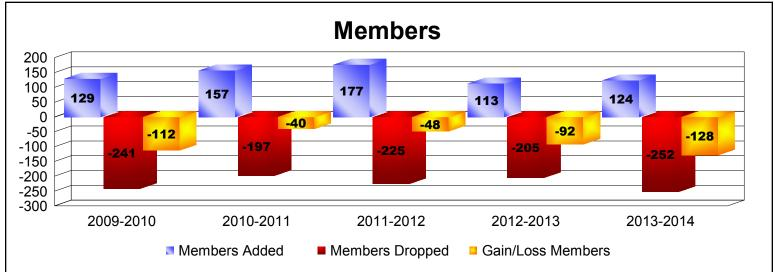
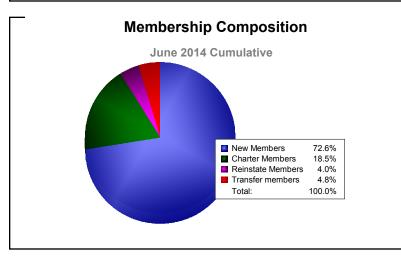
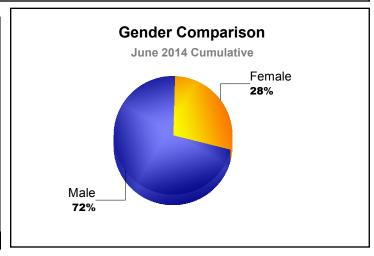
District 108IB3 As of June 2014 Cumulative

Year	New Clubs	Dropped Clubs	Gain/ Loss Clubs	New Members	Charter Members	Reinstate Members	Transfer Members	Total Member Added	Total Members Dropped	Gain/ Loss Members
2009-2010	1	0	1	91	23	7	8	129	-241	-112
2010-2011	1	0	1	115	24	10	8	157	-197	-40
2011-2012	2	0	2	120	47	2	8	177	-225	-48
2012-2013	0	0	0	99	1	3	10	113	-205	-92
2013-2014	1	0	1	90	23	5	6	124	-252	-128
Average	1	0	1	103	24	5	8	140	-224	-84









MBR0065 Page 1 of 1 9/2/2014 12:29:39PM